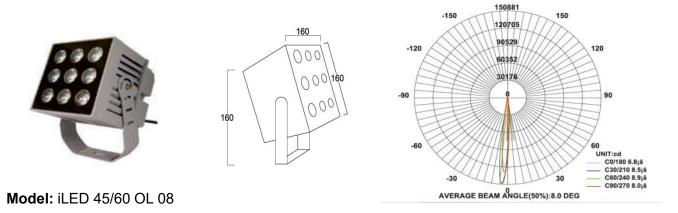


Facade/Projection Lights



PRODUCT DESCRIPTION


The Facade/Projection luminaires are in the range 40W,45W, 50W, 60W. Universal power supply/drivers with input range of 90 V to 305 V AC, 50/60 Hz and PF >0.95. The material used is Ventilated powder coated die cast aluminum with tempered glass & lens. It is ideal for sign, Bulding facade, accent, general security lighting etc.

Different fixture colours available on request.

SPECIFICATION

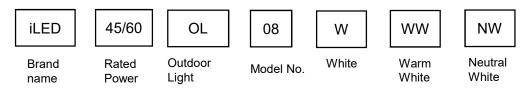
Material	: Ventilated powder coated die cast aluminum with tempered glass &Lens
Lumen Efficacy	: 160 – 180 lumens
Mounting	: Surface mount
Power	: 45/60 W
Voltage	: 90 V to 305 V AC 50/60 Hz
Power Factor	: >0.95
LED colors	: White 6000-6400 K
	Neutral White 4000-4500 K
	Warm White 2700-3000 K
Lumen Flux	: 120-140 lm/W
Dimension	: L-160 X W-160 X H-160 mm H-225mm
Driver	: Internal
Operating Temp	: -40°C ~ + 70°C
CRI	: 85
IP Rating	: IP 67
Led used	CREE 🚖
Dimmable Interface	CASAMBI, Colour tunable (2700 K – 6000 K)
	Edge nulse/0/1 10 V dimming control (ention)

BEAM ANGLE



, DALI, Edge pulse/0/1-10 V dimming control (optional)

ORDERING INFORMATION



The technical specifications may vary due to continuous improvement without prior notice.

*Logos of products and companies are used for reference