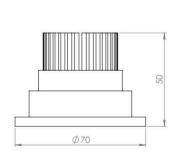
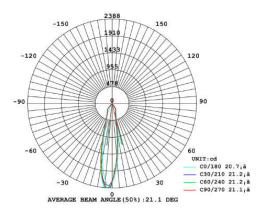


COB Down Light







Model: iLED 4/6 RDL COB 01

PRODUCT DESCRIPTION

The recessed mount luminaire is made of aluminium and depending on the fixture size it is available in the range of 4 W to 40 W. Universal power supply/drivers with input range of 90 V to 270 V AC, 50/60 Hz and PF >0.96. It is ideal for hotel, showroom, home, office, theatres, auditorium, etc.

Different fixture colours available on request.

SPECIFICATION

Material : Ventilated aluminium cooling with

polished reflector

Mounting : Recessed mount

Power : 4 W, 6 W

Voltage : 90 – 270 V AC 50/60 Hz

Power Factor : >0.96

LED colors : White 6000-6400 K

Neutral White 4000-4500 K Warm White 2700-3000 K

Lumen Flux : 120-140 lm/W (lumen efficacy: 160 -180 lm)

Dimension : D-70 X H-50 mm

Cut-out diameter : 48 mm
Driver : External

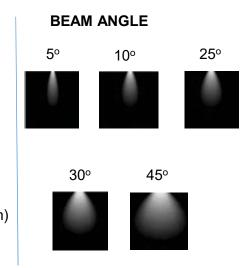
Operating Temp : $-40^{\circ}\text{C} \sim +70^{\circ}\text{C}$

CRI : 85
IP Rating : IP 20
Led used : CREE

CRE

Dimmable Interface : CASAMBI, Colour tunable (2700 K – 6000 K), DALI,

Edge pulse/0/1-10 V dimming control (optional)



The technical specifications may vary due to continuous improvement without prior notice.



VARIANTS

MODEL	RATED POWER	DIMENSION
iLED 4/6 RDL COB 01	4/6 W	D-70 X H-50 mm
iLED 6 SDL COB 02	6 W	L-80 X W-80 X H-50 mm
iLED 12 RDL COB 03	12 W	D-90 X H-70 mm
iLED 12 SDL COB 04	12 W	L-90 X W-90 X H-70 mm
iLED 18 RDL COB 05	18 W	D-118 X H-98 mm
iLED 24 RDL COB 06	24 W	D-160 X H-97 mm
iLED 40 RDL COB 07	40 W	D-180 X H-120 mm

ORDERING INFORMATION

COB WW NW iLED 4/6 **RDL** 01 W Neutral Rated Round Down Chip On White Warm Brand Model No. White Power Light Board White name